Specification Sheet

HERO 200H

Fresh Air Appliance - HRV

Product #: 99402



Fantech's most efficient series yet! The HERO 200H is ideal for high-rise apartment applications, condominiums, single and multi family homes. With a completely new design the HERO 200H features a Counterflow core, round metal collars and an high efficiency rating!

Features

- 6" (152mm) round metal duct connections with rubberized duct seals
- Removable screw terminal for easy connection with external access
- Top port design fits in tight spaces
- Includes speed bracket
- Counterflow heat recovery core
- Multiple speed operation
- Internal recirculation defrost
- Integrated MERV-8 Filter
- 56.9 lbs (25.8 kg) including core

Optional Controls:

• ECO-TOUCH®(#44929) — Programmable Touch Screen Wall Control

• EDF7 (#44883) — Electronic multi-function dehumidistat

EDF1R (#40393) – Multi-function dehumidistat
RTS2 (#40164) – 20 minute timer over-ride
RTS5 (#44794) – 20/40/60 minute timer

• MDEH1 (#40172) - Dehumidistat

Specifications

• Duct size – 6" (152mm) round

Voltage/Phase – 120/1
Power rated – 210 W
Amp – 2.0 A

Average airflow – 218 cfm (103 L/s)
@ 0.4" P₂ (100 Pa)







Fans

Two (2) factory-balanced fans with backward curved blades. Motors come with permanently lubricated, sealed ball-bearings to guarantee long life and maintenance-free operation.

Heat Recovery Core

Counterflow heat recovery exchanger built from thermoformed polymer plates covered by a limited lifetime warranty. Core dimensions are 14.4" x 14.4" (366 x 366 mm) with a 14" (355 mm) depth. Our heat exchangers are designed and manufactured to withstand extreme temperature variations.

Winterguard™ Defrost

The unit incorporates a unique and quiet internal recirculation defrost that does not depressurize the home during the defrost cycle. A preset defrost sequence is activated when the outdoor temperature falls below 23° F (- 5° C) and automatically adjusts itself based on operating conditions. The fan speed is also adjusted automatically to provide a smooth and quiet transition between Ventilation & Defrost mode.

Serviceability

Core, filters, fans and electronic panel can be accesses easily from the access panel. Core conveniently slides out with only 16" (406 mm) clearance.

Duct Connections

6" (152mm) round metal duct connections with rubberrized seal.

Case

24 gauge galvanized pre-painted steel corrosion resistant

Insulation

Cabinet is fully insulated with 3/4" (20 mm) high density expanded polystyrene.

Filters

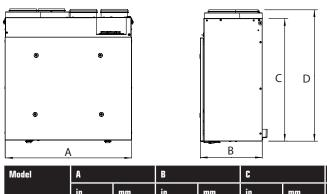
Two (2) washable electrostatic panel type air filters 7.87" (200mm) x 13.77" (350mm) x 0.125" (3mm). An added MERV-8 supply filter is supplied with the unit. MERV-8 dimensions 5.77" x 14.06" x 1.75" (146.5mm x 357mm x 44.5mm)

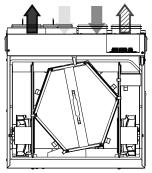
Warrant

Limited lifetime on counterflow exchanger, 7 year on motors, and 5 year on parts.



Dimensions & Airflow







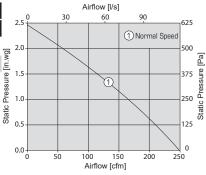
Model	A		В		C		D	
	in	mm	in	mm	in	mm	in	mm
HERO 200H	27 ⁷ /8	707	15 ³ / ₈	391	23	285	24 ⁷ / ₈	626

Dimensional information is in inches. Clearance of 16" (406mm) in front of the unit is recommended for removal of core. All units feature three foot plug-in power cord with 3-prong plug.

Ventilation Performance

in. wg. (Pa)	0.2 (50)	0.3 (75)	0.4 (100)	0.5 (125)	0.6 (150)	0.7 (175)	0.8 (200)	0.9 (225)	1.0 (250)
	cfm (L/s)								
Net supply airflow	233 (110)	227 (107)	218 (103)	210 (99)	201 (95)	193 (91)	182 (86)	174 (82)	165 (78)
Gross supply airflow	237 (112)	231 (109)	222 (105)	214 (101)	206 (97)	197 (93)	186 (88)	178 (84)	170 (80)
Gross exhaust airflow	237 (112)	231 (109)	222 (105)	214 (101)	206 (97)	197 (93)	186 (88)	178 (84)	170 (80)

Ventilation performance results were obtained without the MERV-8 filter installed



Energy performance

Heating	Supply temperature		Net airflow		Consumed power	Sensible recovery efficiency		Apparent sensible effectiveness	Latent recovery/moisture transfer
	٥F	°C	cfm	L/s	w	%	%	%	-
	32	0	85	40	88	80	87	92	0.02
	32	0	138	65	135	75	81	85	0.00
	32	0	206	97	205	70	77	79	0.01
	-13	-25	85	40	110	62	66	89	0.06

Energy performance results were obtained without the MERV-8 filter installed.

Requirements and standards

- Complies with the UL 1812 requirements regulating the construction and installation of Heat Recovery Ventilators
- Complies with the CSA C22.2 no. 113 Standard applicable to ventilators
- · Complies with the CSA F326 requirements regulating the installation of Heat Recovery Ventilators
- Technical data was obtained from published results of test relating to CSA C439 Standards
- HVI certified and ENERGY STAR® qualified*

* This product earned the ENERGY STAR® by meeting strict efficiency guidelines set by Natural Resources Canada and the US EPA. It meets ENERGY STAR® requirements only when used in Canada.

Contacts

Submitted by:		Date:
Quantity:	Model:	Project #:
Comments:		
Location:		
Architect:		
Engineer:		Contractor:





United States 10048 Industrial Blvd. • Lenexa, KS 66215 • 1.800.747.1762 • www.fantech.net Canada 50 Kanalflakt Way • Bouctouche, NB E4S 3M5 • 1.800.565.3548 • www.fantech.net

